Verifpectar



# Assembly Station AOI

$\checkmark$	Assembly inspection for manual or automated assembly tasks	Prevent assembly defects before they move into the next process. Perform Instant-defect-curing by operator. Yield improvement by instant feedback to operators on defects.			
$\checkmark$	Inspect features such as presence, orientation, shape, offset, text, color, after completing the assembly by a keypad or BarCode reading capture trigger.	Optimized for PCB Assembly tasks, but not limited to. Similar assembly features are useful for other disciplines.			
$\checkmark$	Max PCB (workpiece) Size 750x500mm (max), 375x250mm (min) Adjustable by optical zoom.	Large PCB sizes supported. Via Optical Zoom, resolution can be increased for smaller PCB's (Workpieces).			
$\checkmark$	Powered by Mek 22X AOI Software on Apple Mac ™	Full compatibility with Mek's 22X AOI products such as SpectorBOX including Library, Fiducialling, Search, Text, Polarity, Bar Coding etc			
	Powered by Mek Catch Software for MES gateways, Repair, SPC on Windows 10 ™ (optional)	Full compatibility with Mek's Catch system with MES interfacing such as CFX, XML. Integral Storage of inspection data including images.			
	Overhead orthogonal camera and LED lighting system	On-Bench no-handling Inspection. Color and glare optimized LED lighting system supports operators performing their assembly tasks by an ideal lighting environment.			
	Camera resolution: 24Mp (basic) Optional: 42Mp or 60Mp with High-definition Lens	Optimize resolution for your inspection task and minimal defect size. Tune resolution to minimal required 1D/2D BarCode Size. High definition lenses to capture smaller details.			
$\checkmark$	BarCode Grabbing by Camera or External BCR	(Multi) BarCode Grabbing using 22X BarCode decoding engine. External BarCode reader can be used for versatility.			
	Flexible OK/NG display	Display defects by red circles on PCB Map or by classifying NG pictures. Display on remote repair station possible via Catch database (optional).			
$\checkmark$	Industrial Operator Custom Keypad	Use Keypad to trigger Capturing + inspection, Possibility for manual entry of BarCodes and classification.			
$\checkmark$	Kit-Based overhead frame for installation on own assembly desk	Combine your preferred assembly bench with VeriSpector			




Apple Mac, monitor etc.

overhead frame. This frame holds camera, lighting system,

# Hardware and Software Features


# Versatile Inspection System


Mek VeriSpector is an inspection system using the **22X Software**. It is easy to program while maintaining the power and speed of the inspection algorithms used for many years within the PCB (Printed Circuit Board) assembly industry.



# **Flexible Inspection Possibilities**

The VeriSpector is designed for a **wide verity** of inspection needs like presence/absence, polarity, text verification, fiducial reading, colour check, 1D and 2D barcode reading, assembly materials fittings, damaged objects, and many more.





### Accurate text inspection

Making use of the **22x Software** ability to recognize text enables the **VeriSpector** to verify if text has been applied correctly.

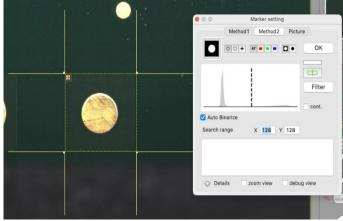
NG






# Repair On The Fly

The short inspection time ( < 5 sec ) enables the possibility to repair the product on the fly before proceeding the production process. After each inspection the operator will be presented with an extensive view of the product with all the defects highlighted.



#### **Fiducial recognition**

With the high variation capabilities of the VeriSpector the recognition of fiducials is a important aspect. Ensuring high **repeatability** of inspection programs. The VeriSpector uses the fiducial recognition algorithm provided by the **22x Software.** Ensuring that the VeriSpector can recognize a wide variety of fiducials, and when there is no fiducial available using a photo as fiducial reference.



# **Resolution adaptability to Specification needs**

The VeriSpector can easily be integrated onto a production floor using existing work tables. The frame is **adaptable** to different table sizes. With a selection of three different cameras the VeriSpector can be fine-tuned to the inspection requirements.

For example compare a 10 mm ø electrolytic capacitor between different **VeriSpector** models as shown in the image below.



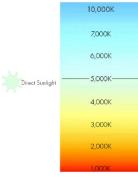




VeriSpector 40

VeriSpector 20





Ergonomic colour-accurate Lighting System

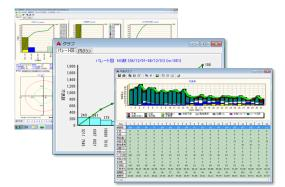
The Quad Low Reflection LED light sources are selected with the operator in mind. The highly **colour-accurate** Led beams produce a low shadow, low glare daylight-accurate work and inspection environment. This helps the operators performing their task with good visibility enhancing the yield and increasing throughout.



# Easy to use keyboard

With the VeriSpector we also introduce the fully preprogrammed keyboard specifically designed for **controlling** the system.

# **Connectivity and Traceability**



Inspections can be tracked and traced together with a barcode that is read from the tested objects.

Base formats including **Datamatrix**, **QRcode**, **Code** 128 and **Code** 39. As well as allowing multiple barcodes per fixture or panel.

For example the VeriSpector 20 is capable to read a **Datamatrix** of 20 characters with a size of approx. 10 mm, the VeriSpector 40 approx. 7 mm, and the VeriSpector 60 approx. 5 mm.



The Catch System which comprises of

**CSCenter** for data collection, **CSRepair** for offline defect review and repair, **CSWatch** for real time data monitoring and **CSAnalyser** for SPC and trend analysis. **PostgreSQL** enterprise grade database storage, is the total solution for quality control and improvement of the production process.



# **Assembly Station AOI**

Specifications	VeriSpector 20	VeriSpector 40	VeriSpector 60	
PCB Size	Max Size: 750x500mm (29.5"x19.7") For smaller PCB sizes, optical zoom can be used to further increase the resolution:			
Characteristics				
Product type	1-Shot Stationary AOI			
Camera movement	Stationary			
PCB movement	Stationary			
Parts inspection	Presence, Orientation (polarity), Shape, Offset, Text, Color			
Image Processing	Synthetic Imaging, Spectral Histogram Analysis, Custom algorithms			
Camera/lens type	Digital Singe Lens CMOS camera with high resolution optical zoom lens			
Sensor/Lens Resolution	24Mp / 2100LP	42Mp / 3600LP	60Mp / 3600LP	
Lighting system	Quad Low Reflection LED system			
System Specifications				
Resolution @ 750x550mm PCB	125µm	94µm	79µm	
Resolution @ 525x350mm PCB	88µm	66µm	47µm	
Resolution @ 375x250mm PCB	63µm	47µm	39µm	
Top Clearance above carrier	~1250mm			
Bot Clearance below carrier	45mm			
Carrying rails clearance	3mm			
Inspection speed typical	<5s per assembly			
Electrical requirements		100-240 VAC / 300W		
Interfacing				
Control PC type	Apple Mac Mini M1 or i5 OS11			
Data interface	e USB			
Programming Interface	CSV Centroid file (Placement file)			
epair/Monitor/SPC System/MES-   terface Mek Catch System (Windows 7/8/10) (option)		)		
3rd party Interfacing (MES) & Data Storage	Enterprise SQL DB/XML Files/Socket (Catch System Option)			
General				
Operating temperature	15-30 deg. C(60-90 deg. F)			
Operating humidity	15-80 % RH			
External size	W1600 x D655 x H1500 mm (63" x 26" x 59")			
Weight	60kg (133lbs)			

Represented/Distributed by:

Mek Americas LLC 8275 S Eastern Ave, suite 200 Las Vegas, NV 89123 T +1 702 660 6112

info@marantz-electronics.com www.marantz-electronics.com

Mek Europe reserves the right to change the design and specifications without notice.  $\ensuremath{\mathbb{G}}$  Mek Europe BV, 2021 Rev 14



Mek Europe BV

Polluxstraat 2b

5047 RB Tilburg, Netherlands T +31 40 7114111 info@mek-europe.com

www.mek-europe.com